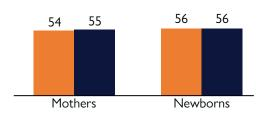
## Postnatal Care (PNC) in Chattogram

Percent of women age 15-49 with a live birth in the two years before the survey and percent of newborns who received postnatal care in the first two days after birth Chattogram Bangladesh



## **Childhood Mortality in Chattogram**

Deaths per 1,000 live births in the 5-year period before the survey



### Children's Nutritional Status in Chattogram

Percent of children under age 5 who are: Chattogram Bangladesh



For additional information on the results of the 2022 Bangladesh Demographic and Health Survey, please contact:

#### In Bangladesh:

National Institute of Population Research and Training (NIPORT) 13/1 Sheikh Shaheb Bazar Road, Azimpur Dhaka-1205, Bangladesh Telephone: 88-02-2266-83612; Internet: www.niport.giv.bd

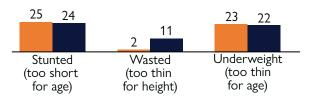
### In USA:

The DHS Program 530 Gaither Road, Suite 500; Rockville, MD 20850 USA Telephone: +1-301-407-6500; Fax: +1-301-407-6501 Email: info@DHSprogram.com; www.DHSprogram.com

The 2022 Bangladesh Demographic and Health Survey (2022 BDHS) was conducted under the authority of the National Institute of Population Research and Training (NIPORT), Medical Education and Family Welfare Division, Ministry of Health, and Family Welfare (MOHFW). The survey was implemented by Mitra and Associates, a private research agency, from June 2022 to December 2022. The funding for the 2022 BDHS was provided by the Government of Bangladesh (GOB) and the United States Agency for International Development (USAID). ICF provided technical assistance through The DHS Program, a USAID-funded project providing support and technical assistance in implementing population and health surveys in countries worldwide.

Cover: The Warriors of Terracotta: The warriors are facing each other riding on chariots—from the terracotta works of Kantaji Temple. Erection of the temple started in the year 1704 and ended in 1752. Taken by Utpal Saha on November 22, 2009, at Kantaji Temple, Dinajpur, Bangladesh.

The contents of this fact sheet are the sole responsibility of NIPORT and ICF and do not necessarily reflect the views of USAID, the United States Government, or other donor agencies.







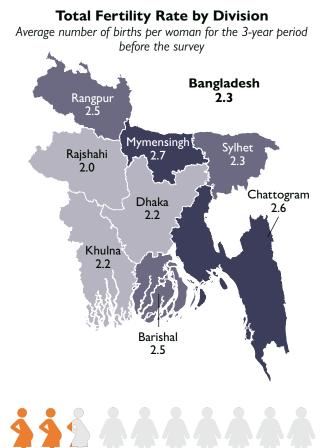
# 2022 Demographic and Health Survey

# Bangladesh



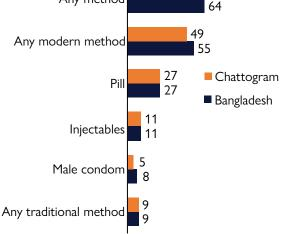
# Chattogram

The 2022 Bangladesh Demographic and Health Survey (BDHS) provides data for monitoring the health situation of the population in Bangladesh. The 2022 BDHS is the 9<sup>th</sup> Demographic and Health Survey conducted in the country. The 2022 BDHS is based on a nationally representative sample and provides estimates at the national and division levels, as well as for urban and rural areas.

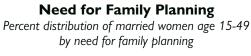


21% of adolescent women age 15–19 in Chattogram have ever been pregnant, compared to 24% in Bangladesh.





92% of married women in Chattogram
make decisions about family planning either
alone or together with their husband, compared to
91% of married women in Bangladesh.



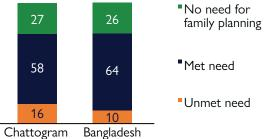
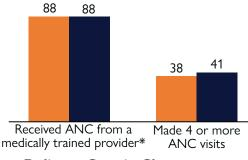


Figure =/= 100 due to rounding.

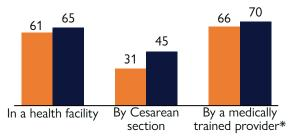
## Antenatal Care (ANC) in Chattogram

Percent of women age 15-49 with a live birth in the two years before the survey who: Chattogram Bangladesh



## **Delivery Care in Chattogram**

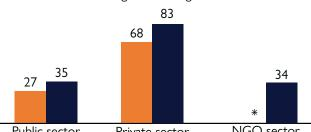
Percent of live births in the two years before the survey that were delivered: Chattogram Bangladesh



\*Medically trained providers include qualified doctors, nurses, midwives, paramedics, family welfare visitors, community skilled birth attendants, and sub-assistant community medical officers.

# **Cesarean Section in Chattogram**

Percent of live births in the two years before the survey delivered by Cesarean section by place of delivery Chattogram Bangladesh



Public sector Private sector NGO sector Note: An asterisk indicates that a figure is based on fewer than 25 unweighted cases and has been suppressed.